
workspace commercial furniture

Make — Space — Work





Glove

The Glove chair is light and elegant in all its forms. The one-piece seat and back along with the ventilated backrest allows the user to remain cool and comfortable. The generous proportions and structure of the chair lend themselves to sustained periods of relaxation. The Glove chair, with its pure and simple lines, has been designed to be versatile. The ability to have single or combined colours along with the various base options provides the designer with countless possibilities.

SPECIFICATIONS

Range:

4 Leg Timber Chair

4 Leg Steel Chair

4-Star Castor Base with height adjustable gas lift

Sled Chair

Sled High Stool

Features:

Solid Beech wood timber legs Double wheel castor (4-star base) for better durability Hard wearing glides (Sled and 4-Leg Metal Base)

Stacking:

Steel 4 Leg Chair stackable upto 5 high Sled Chair stackable upto 5 high Sled Stool stackable upto 5 high

Frame Options:

Un-uphholstered Polyprop shell avaliable in black and white (Custom colours avaliable upon request with long lead time)

Timber legs clear finish as standard (Custom stain or paint available upon request)

Chrome metal base as standard (Custom powder coat colours available upon request)

4-Star castor base available in black only

Upholstery Options:

Fully Upholstered or Partly Upholstered seat
Upholstery available in a variety of fabrics, leather and vinyls

Warranty:

10 Years

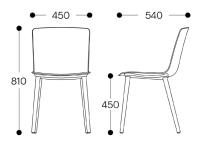






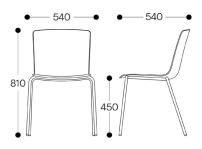






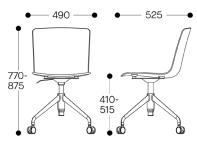


4 LEG STEEL CHAIR



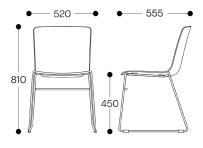


4 STAR CASTOR BASE



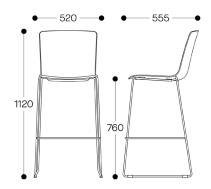


SLED CHAIR





SLED HIGH STOOL



*Dimensions (+/-10mm)

